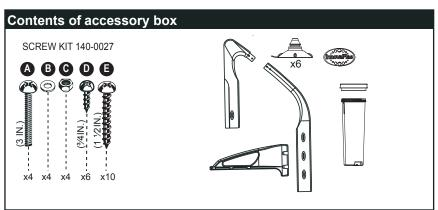
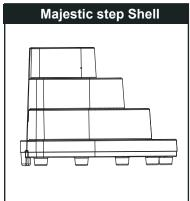
MAJESTIC 8005 WITH DECK



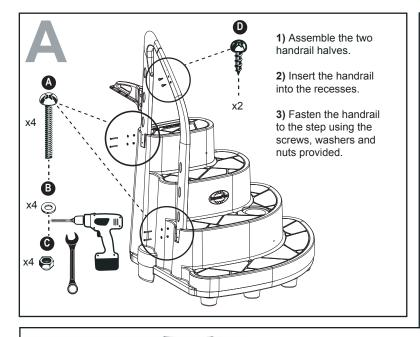


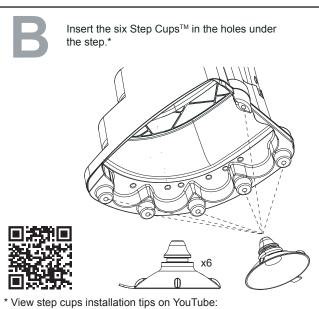


WARNING

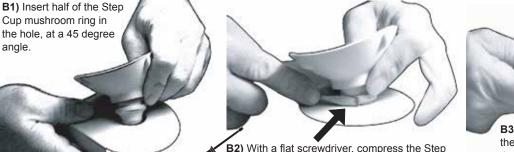
- Install the step on a flat surface.
- ▶ Do not jump or dive from the step.
- ▶ Remove the step from water when temperatures drop below freezing.
- ▶ In winter, the step should be stored in an area protected from snow.
- ▶ Never lift the step by its handrails.
- ▶ Use BATTERY operated tools to avoid electric shock near water.
- ▶ Ensure no corrosive materials are added to the step or harware kit.
- ▶ The step must be installed per manufacturer's instructions.
- ► File off all stripped or sharp edges before assembly to avoid injuries and liner damage.
- ▶ The manufacturer is not responsible for damages or injuries caused by improper installation or use of product.
- ► To ease the installation of handrails and bolts, use a screwdriver to line up the holes.
- Maximum weight: 400 lbs / 180 kg.







https://www.youtube.com/watch?v=W5RH1VNxpu0



B3) Twist the Step Cup to ensure that the mushroom ring has entirely cleared the wall thickness. If it has, the suction cup should rotate freely.

CAUTION

Failing to install the Step Cup^{TM} system will greatly reduce the steadiness of the step and will void the manufacturer warranty.



2257 route 139 Drummondville, Québec J2A 2G2

Cup mushroom ring while pushing it into the hole.

WWW.INNOVAPLAS.COM

MANUFACTURER WARRANTY

1 year on pool step. 1 year on hardware.

REV. 02/07/2023

DNI-

PG:1