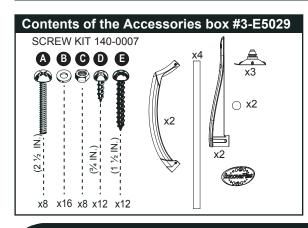
ROYAL ENTRANCE WITH DECK



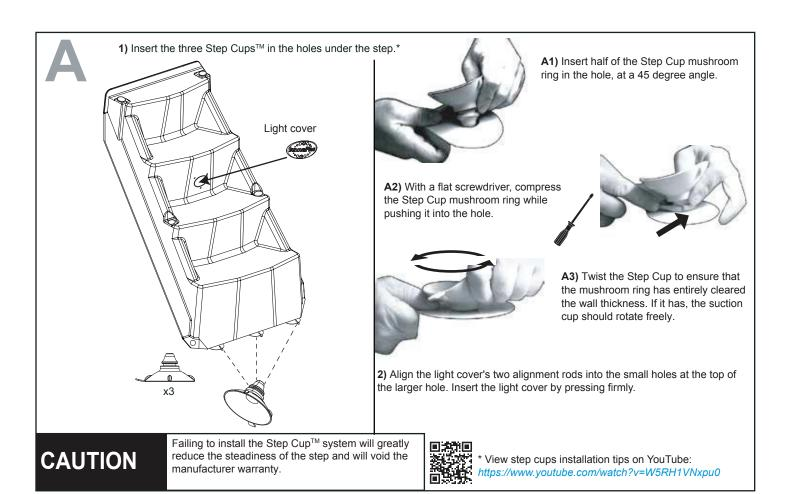




A WARNING

- Install the step on a flat surface.
- Do not jump or dive from the step.
- ▶ Remove the step from water when temperatures drop below freezing.
- ▶ In winter, the step should be stored in an area protected from snow.
- Never lift the step by its handrails.
- ▶ Use BATTERY operated tools to avoid electric shock near water.
- ▶ Ensure no corrosive materials are added to the step or harware kit.
- ▶ The step must be installed per manufacturer's instructions.
- ► File off all stripped or sharp edges before assembly to avoid injuries and liner damage.
- ► The manufacturer is not responsible for damages or injuries caused by improper installation or use of product.
- ► To ease the installation of handrails and bolts, use a screwdriver to line up the holes.
- Maximum weight: 400 lbs / 181 kg.







2257 route 139 Drummondville, Québec J2A 2G2

WWW.INNOVAPLAS.COM

MANUFACTURER WARRANTY

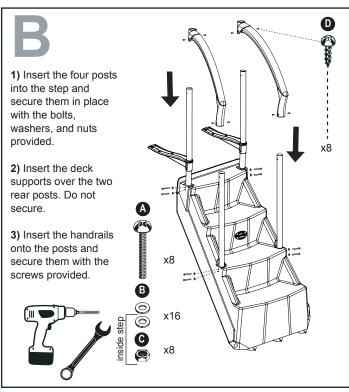
1 year on pool step. 1 year on hardware.

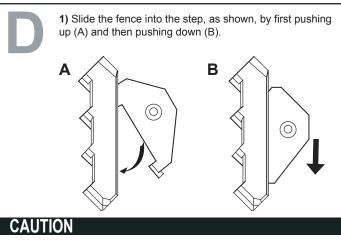
REV. 02/07/2023

PN:

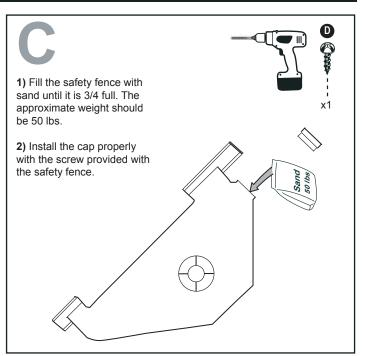
PG:1

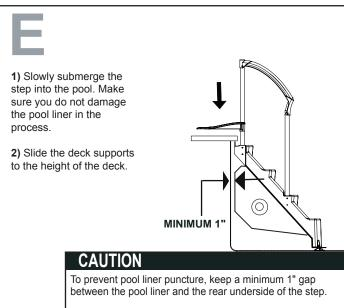
ROYAL ENTRANCE WITH DECK

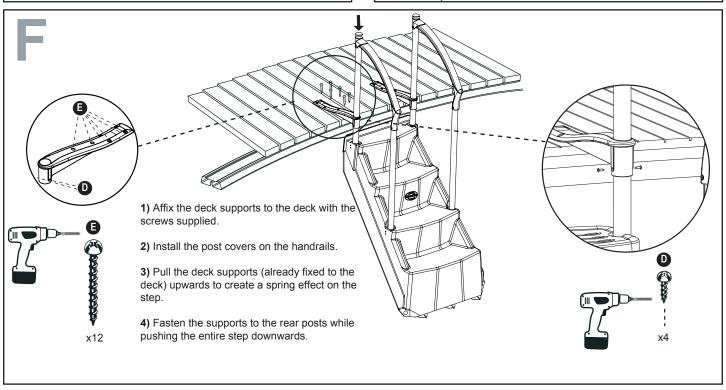




The safety fence should never touch either the bottom or the pool wall.









2257 route 139 Drummondville, Québec J2A 2G2

WWW.INNOVAPLAS.COM

MANUFACTURER WARRANTY

1 year on pool step.1 year on hardware.

REV. 02/07/2023

PN:

PG:2