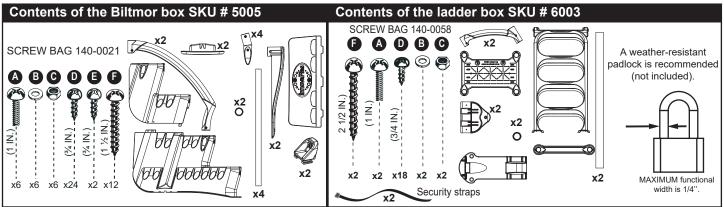
## **BILTMOR 5005 WITH CLASSIC LADDER 6003**

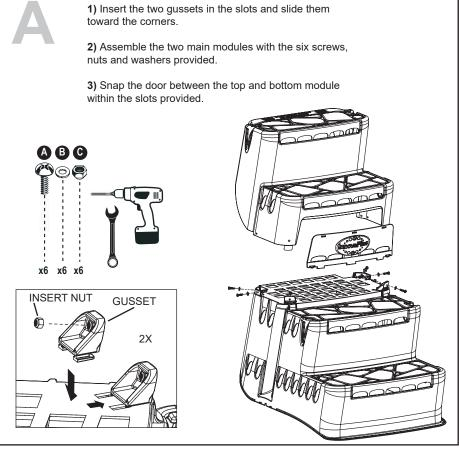


## WARNING

- Install the step on a flat surface.
- ▶ Do not jump or dive from the step or ladder.
- ▶ Remove the step from water when temperatures drop below freezing.
- ▶ In winter, the step should be stored in an area protected from snow.
- Never lift the step by its handrails.
- ▶ Use BATTERY operated tools to avoid electric shock near water.
- ▶ Ensure no corrosive materials are added to the step or harware kit.
- The step must be installed per manufacturer's instructions.
- ► File off all stripped or sharp edges before assembly to avoid injuries and liner damage.
- ► The manufacturer is not responsible for damages or injuries caused by improper installation or use of product.
- ► To ease the installation of handrails and bolts, use a screwdriver to line up the holes.









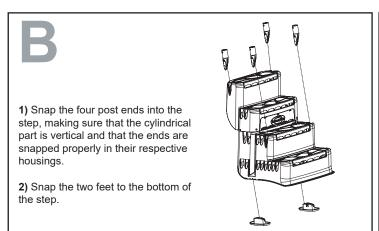
2257 route 139 Drummondville, Québec J2A 2G2

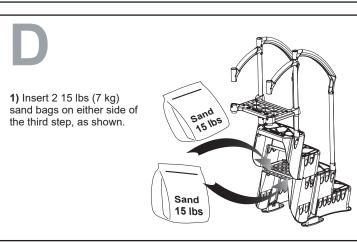
WWW.INNOVAPLAS.COM

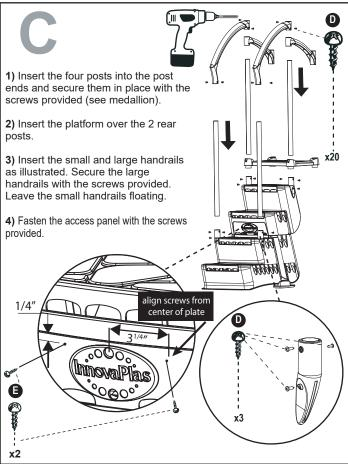
**MANUFACTURER WARRANTY** 

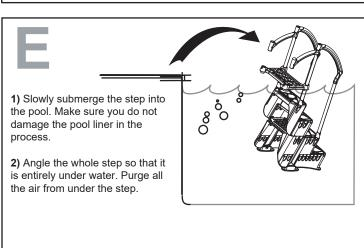
1 year on step and ladder. 1 year on hardware.

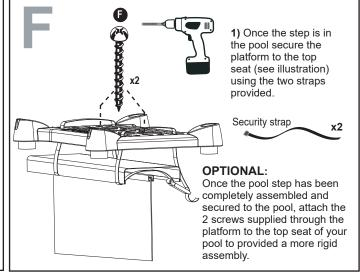
## **BILTMOR 5005 WITH CLASSIC LADDER 6003**

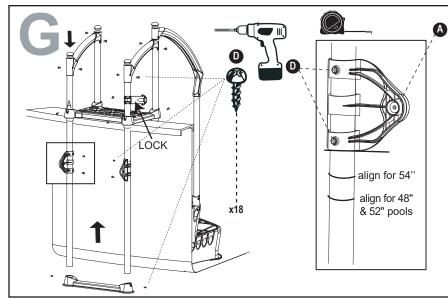












- 1) Trace a line on each post at 39 inches from the ground for 48" and 52" pools. If you have a 54" pool, trace a line at 40.5 inches from the ground.
- Slide the pivot blocks onto the posts and line up with the traced marks. Secure with the screws provided.
- $\bf 3)$  Attach the ladder base to the bottom of the posts with the screws provided.
- **4)** Slide the posts through the platform. Slide the lock over right post between the platform and the handrail. Secure the platform using the screws provided.
- 5) Slide the posts through the handrails. Insert the post covers into the handrails. If they protrude too much, raise the handrails until the post covers are seated securely on the posts. Secure the short handrails in place with the screws provided.



2257 route 139 Drummondville, Québec J2A 2G2

WWW.INNOVAPLAS.COM

MANUFACTURER WARRANTY

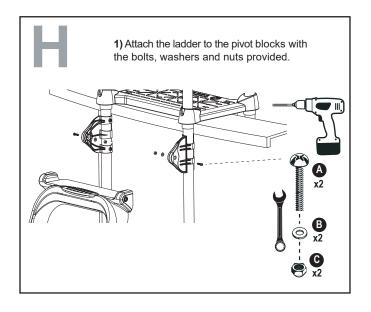
1 year on step and ladder. 1 year on hardware.

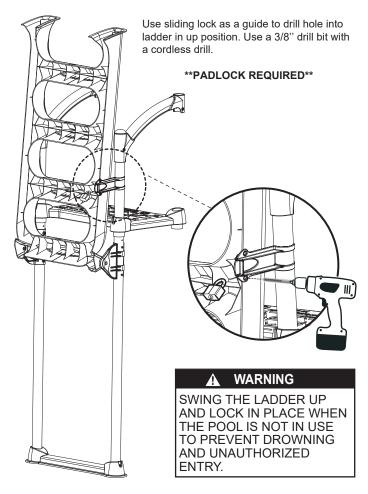
REV. 02/17/2020

PN:

PG:2

## **BILTMOR 5005 WITH CLASSIC LADDER 6003**







2257 route 139 Drummondville, Québec J2A 2G2

WWW.INNOVAPLAS.COM

**MANUFACTURER WARRANTY** 

1 year on step and ladder. 1 year on hardware.

REV. 02/17/2020

PN:

PG:3